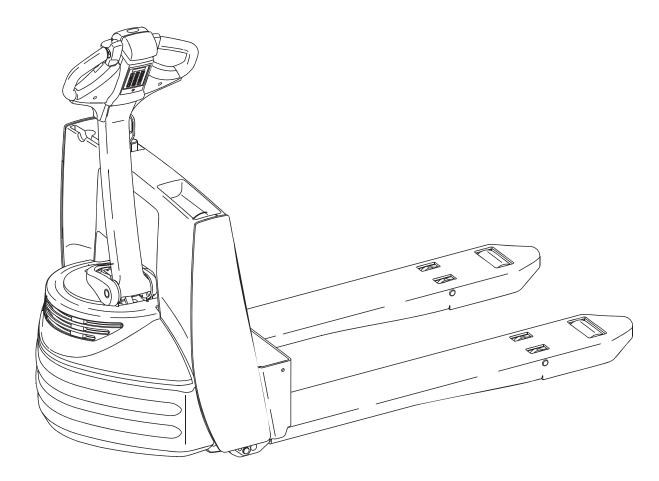
# Replacement Parts for Prime Mover SMX45 Walkie







**Prime Mover SMX45 Walkie** 

**Quick Wheel Looku** 

Electrical System C Battery Connector, Motor C

**Drive Unit** Drive Motor Parts, Brake As

**Control Handle** Arm, Throttle Assembly

Hydraulic System

**Frame and Underca** 



p	4
components Controllers	6
ssembly	8
	10
	12
arriage	14



### **Quick Wheel Lookup**

		Wheel OD	Tread Width	Hub Width	Hub ID	Bearing ID	Bearing	Material/
OEM #	Description	in/mm	in/mm	in/mm	in/mm	in/mm	#	Color
PR 312651-001	Load Wheel, Poly 95A	3.25 / 82.5	4.00 / 101.5	4.50 / 114	2.047 / 52	0.984 / 25	BS62052RS	Scotch, 95A
PR 312636-000-A	Load Wheel Assembly, Poly 95A	3.25 / 82.5	4.00 / 101.5	4.50 / 114	2.047 / 52	0.984 / 25	BS62052RS	Scotch, 95A
PR 49910-05	Bearing (2RS)							
PR 312678-000	Drive Tire, Smooth Flat Rubber	10.00 / 254	4.00 / 101.5	5.00 / 127	6.5 / 165.1			Rubber
PR 312678-002	Drive Tire, Smooth Flat Poly 95A	10.00 / 254	4.00 / 101.5	5.00 / 127	6.5 / 165.1			Poly, 95A
		10.00 / 251		5.00 / 12/				
PR 312895-000	Drive Tire Hub							
PR 313046-000	Lug Nut							
PR 313945-000	Caster Wheel Assembly	2.50 / 63.5	2.375 / 60.25	2.375 / 60.25	1.181 / 35	0.50 / 12.70	BSI6212RS	Poly, 95A

PR 312651-001 Load wheel, Poly, 95A



PR 312636-000-A Load Wheel assembly Poly 95A includes bearings, washers



PR 49910-05 Bearing



PR 312678-000 Drive tire, smooth flat rubber



PR 312678-002 Drive tire, Poly 95A



PR 313046-000 Lug nut



**4** We do not imply that any parts are the products of a particular manufacturer. Copyright © 2010 by GPS, Inc. All rights reserved. Reprinting or use of any GPS, Inc. image is not permitted without written consent.

1/2010

800-462-2370 Fax 800-366-5939 www.SuperStoresService.com



### **Quick Wheel Lookup**


### PR 313945-000 Caster wheel assembly







## **Electrical - Battery Connector, Motor Controllers**









14



2)

9















## **Electrical - Battery Connector, Motor Controllers**

Iten	n Part No.	Description
1	PR 49854-01	Battery Connecto
	PR 49854-04	Battery Connecto
	PR 49854-08	Battery Connecto
2	PR 313151-000	Disconnect Hand
3	PR 305493-000	Master On/Off Sv
4	PR 302016-000	Key Switch, Inc. 2
5	PR 308030-000	Switch
6	PR 20208-01	Lift Limit Switch
7	PR 312668-001	Controller
8	PR 313066-000	Main Contactor
9	PR 309984-000	Relay
10	PR 301890-003	Circuit Breaker
11	PR 310456-000	Horn
12	PR 314408-000	Main Harness
13	PR 313436-000	Head Harness
14	PR 25275-12	Fuse, 10 Amp
15	PR 313202-000	Fuse, 80 Amp

**6** We do not imply that any parts are the products of a particular manufacturer. Copyright © 2010 by GPS, Inc. All rights reserved. Reprinting or use of any GPS, Inc. image is not permitted without written consent.



or SB175 Gray
or SB175 Blue
or SB175 Red
dle, Inc Screws & Nuts
witch
2 Keys



## **Drive Unit - Drive Motor Parts, & Brake**



### **Drive Unit - Drive Motor Parts, & Brake**

Item	Part No.	Description
1	PR 312675-000	Drive Unit & Moto
2	PR 313735-000	Drive Axle
3	PR 313736-000	Seal
4	PR 313737-000	Bearing, Drive Ax
5	PR 313778-000	Spacer
6	PR 313757-000	Armature (not she
7	PR 313756-000	Seal
8	PR 313755-000	Shim
9	PR 313754-000	Bearing
10	PR 313752-000	Field Coil
11	PR 313768-000	Bearing
12	PR 313763-000	Brush Holder
13	PR 313765-000	Brush
14	PR 313764-000	Spring
15	PR 313762-000	Cover
16	PR 313760-000	Band
17	PR 313738-000	Brake Assembly (

**8** We do not imply that any parts are the products of a particular manufacturer. Copyright © 2010 by GPS, Inc. All rights reserved. Reprinting or use of any GPS, Inc. image is not permitted without written consent.

800-462-2370 Fax 800-366-5939 www.SuperStoresService.com



### tor Assembly (not shown)


kle

lown)

(not shown)



## **Control Handle - Arm, Throttle Assembly**



Iten	n Part No.	Description
1	PR 312677-000	Handle Stem
2	PR 313067-000	Handle Stem Pin
3	PR 313048-000	Stem Mount
4	PR 312855-001	Return Spring
5	PR 314184-000	Control Card
6	PR 171666	Lift Lower Button
7	PR 171664	<b>Reverse Button</b>
8	PR 167836	Spring
9	PR 313051-000	Thumb Wheel As
10	PR 167840	Spring
11	PR 171655	Horn Switch
12	PR 167847	Horn Button, Rig
13	PR 167848	Horn Button Left
14	PR 313052-000	Handle
15	PR 313063-000	Bushing
16	PR 313053-000	Control Handle A

We do not imply that any parts are the products of a particular manufacturer. Copyright © 2010 by GPS, Inc. All rights reserved. Reprinting or use of any GPS, Inc. image is not permitted without written consent.
---

800-462-2370 Fax 800-366-5939 www.SuperStoresService.com



### **Control Handle - Arm, Throttle Assembly**

1
sembly
ht

Assembly (not shown)



## **Hydraulic System**



Item	Part No.	Description
1	PR 312679-000	Lift Pump & Motor Assembly (not shown)
2	PR 313621-000	Pump Motor Assembly
3	PR 313694-000	Brush & Spring Kit
4	PR 313695-000	Bearing
5	PR 313615-000	Pump Kit (not shown)
6	PR 308203-000	Solenoid
7	PR 300131-000	Release Valve Kit (not shown)
8	PR 313557-000	Lift Cylinder Assembly
9	PR 23084-00	Seal Kit






## **Hydraulic System**



### **Frame and Undercarriage**



Item	Part No.	Description
1	PR 312636-000	Load wheel, Poly
2 3	PR 49910-05	Bearing
3	PR 4312650-000	Load Wheel Axle
	PR 313185-000	Load Wheel Axle
4	PR 301740-003	Set Screw
5	PR 312638-000	Wheel Fork
6	PR 312672-000	Bushing
7	PR 312651-000	Pivot Pin
	PR 312651-003	Pivot Pin, Cold S
8	PR 311390-000	Grease Fitting
9	PR 312651-002	Pin
	PR 312651-005	Pin, Cold Storage
10	PR 312651-001	Pin
	PR 312651-004	Pin, Cold Storage
11	PR 312666-000	Pin
	PR 312666-001	Pin, Cold Storage
12	PR 313945-000	Caster Wheel
13	PR 313958-000	Bearing
14	PR 313948-000	Axle Screw
15	PR 313947-000	Nut
16	PR 313729-001	Caster Assembly
_		

**14** We do not imply that any parts are the products of a particular manufacturer. Copyright © 2010 by GPS, Inc. All rights reserved. Reprinting or use of any GPS, Inc. image is not permitted without written consent.

13

14

12

15





## Frame and Undercarriage

<sup>7</sup> 95A
, Cold Storage
torage
9
9
2



800-462-2370 Fax 800-366-5939 www.SuperStoresService.com