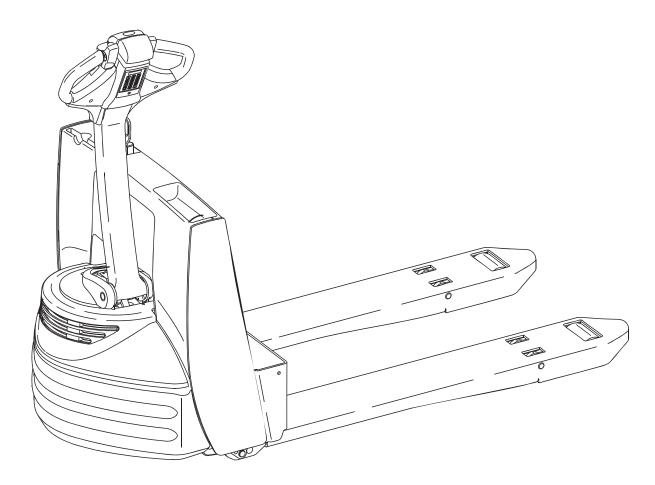
# Replacement Parts for Toyota 7HBW23 Walkie







**Quick Wheel Looku** 

**Electrical System C** Battery Connector, Motor C

**Drive Unit** Drive Motor Parts, Brake As

**Control Handle** Arm, Throttle Assembly

**Hydraulic System** 

**Frame and Underca** 





### Contents

p	4
Components Controllers	6
ssembly	8
	10
	12
arriage	14

All prices are F.O.B. shipping point and subject to change. All manufacturers' names, part numbers and descriptions are used for reference gurposes only. We do not imply that any parts are the products of a particular manufacturer. Copyright © 2010 by GPS, Inc. All rights reserved.



### **Quick Wheel Lookup**

		Wheel OD	Tread Width	Hub Width	Hub ID	Bearing ID	Bearing	Material/
OEM #	Description	in/mm	in/mm	in/mm	in/mm	in/mm	#	Color
TO 00590-47623-71	Load Wheel, Poly 95A	3.25 / 82.5	4.00 / 101.5	4.50 / 114	2.047 / 52	0.984 / 25	BS62052RS	Scotch, 95A
TO 00590-47623-71-A	Load Wheel Assembly, Poly 95A	3.25 / 82.5	4.00 / 101.5	4.50 / 114	2.047 / 52	0.984 / 25	BS62052RS	Scotch, 95A
TO 00590-43299-71	Bearing (2RS)							
TO 00590-46883-71	Drive Tire, Smooth Flat Rubber	10.00 / 254	4.00 / 101.5	5.00 / 127	6.5 / 165.1			Rubber
TO 00590-46881-71	Drive Tire, Smooth Flat Poly 95A	10.00 / 254	4.00 / 101.5	5.00 / 127	6.5 / 165.1			Poly, 95A
TO 00590-43421-71	Drive Tire Hub							
TO 00590-43422-71	Lug Nut							
TO 00590-43318-71	Caster Wheel Assembly	2.50 / 63.5	2.375 / 60.25	2.375 / 60.25	1.181 / 35	0.50 / 12.70	BS16212RS	Poly, 95A

T0 00590-47623-71 Load wheel, Poly, 95A



TO 00590-47623-71-A Load Wheel assembly Poly 95A includes bearings, washers



TO 00590-43299-71 Bearing



TO 00590-46883-71 Drive tire, smooth flat rubber



TO 00590-46881-71 Drive tire, Poly 95A



TO 00590-43422-71 Lug nut



5/2010

800-462-2370 Fax 800-366-5939 www.SuperStoresService.com



# **Quick Wheel Lookup**

#### TO 00590-43318-71 Caster wheel assembly







3

 $(\mathbf{7})$ 

(10)

# **Electrical - Battery Connector, Motor Controllers**

0


0


0 0

2)

6)

9

















Item	n Part No.	Description
1	TO 00590-40800-71	Battery Connector SB175 Gray
	TO 00590-05125-71	Battery Connector SB350 Gray
	TO 00590-40975-71	Battery Connector SB175 Yellow
	TO 00590-47621-71	Battery Connector SB350 Yellow
	TO 00590-40416-71	Battery Connector SB175 Red
	TO 00590-05126-71	Battery Connector SB350 Red
	TO 00590-40951-71	Battery Connector SB175 Blue
	TO 00590-47622-71	Battery Connector SB350 Blue
2	AN 256	Disconnect Handle, Inc Screws & Nuts
3	TO 00590-40983-71	Rocker On/Off Switch
4	TO 00590-40978-71	Key Switch, Inc. 2 Keys
5	TO 00590-43472-71	Switch
6	TO 00590-43475-71	Lift Limit Switch
7	TO 00590-47055-71	Controller
8	TO 00590-43450-71	Main Contactor
9	TO 00590-40042-71	Relay
10	TO 00590-43457-71	Circuit Breaker
11	TO 00590-41941-71	Horn
12	TO 00590-47605-71	Main Harness
13	TO 00590-43482-71	Head Harness
14	TO 00590-43555-71	Fuse, 10 Amp
15	TO 00590-43559-71	Fuse, 80 Amp





**6** We do not imply that any parts are the products of a particular manufacturer. Copyright © 2010 by GPS, Inc. All rights reserved. Reprinting or use of any GPS, Inc. image is not permitted without written consent.

800-462-2370 Fax 800-366-5939 www.SuperStoresService.com



### **Electrical - Battery Connector, Motor Controllers**



# **Drive Unit - Drive Motor Parts, & Brake**



# **Drive Unit - Drive Motor Parts, & Brake**

Item	Part No.	Description
1	TO 00590-43295-71	Drive Unit & Mote
2	TO 00590-43396-71	Drive Axle
3	TO 00590-43428-71	Seal
4	TO 00590-43429-71	Bearing, Drive Ax
5	TO 00590-43430-71	Spacer
6	TO 00590-43373-71	Armature (not sh
7	TO 00590-43375-71	Seal
8	TO 00590-43404-71	Shim
9	T0 00590-43403-71	Bearing
10	TO 00590-43401-71	Field Coil
11	TO 00590-43364-71	Bearing
12	TO 00590-43370-71	Brush Holder
13	TO 00590-43372-71	Brush
14	TO 00590-43371-71	Spring
15	TO 00590-43369-71	Cover
16	TO 00590-43367-71	Band
17	TO 00590-43446-71	Brake Assembly

800-462-2370 Fax 800-366-5939 www.SuperStoresService.com



#### tor Assembly (not shown)

xle

hown)

(not shown)



Toyota 7HBW23 Walkie

TO 00590-42430-71

TO 00590-43298-71

TO 00590-43300-71

TO 00590-46381-71


13

14

15

16

### **Control Handle - Arm, Throttle Assembly**



Part No.	Description
TO 00590-47607-71	Tiller
TO 00590-43296-71	Pin, Tiller
TO 00590-43284-71	Mount, Stem
TO 00590-43290-71	Return Spring
TO 00590-47051-71	Control Card
TO 00590-42462-71	Lift Lower Button
TO 00590-47054-71	Reverse Button
TO 00590-42420-71	Spring
TO 00590-43360-71	Thumb Wheel Ass
TO 00590-42422-71	Spring
TO 00590-42456-71	Horn Switch
TO 00590-42429-71	Horn Button, Righ
	T0 00590-47607-71T0 00590-43296-71T0 00590-43284-71T0 00590-43290-71T0 00590-47051-71T0 00590-47054-71T0 00590-47054-71T0 00590-42420-71T0 00590-43360-71T0 00590-42422-71T0 00590-42456-71

800-462-2370 Fax 800-366-5939 www.SuperStoresService.com



### **Control Handle - Arm, Throttle Assembly**

Description
Tiller
Pin, Tiller
Mount, Stem
Return Spring
Control Card
Lift Lower Button
Reverse Button
Spring
Thumb Wheel Assembly
Spring
Horn Switch
Horn Button, Right
Horn Button Left
Handle
Bushing
Control Handle Assembly



# **Hydraulic System**



Item	Part No.	Description
1	TO 00590-43461-71	Lift Pump & Motor Assembly
2	TO 00590-43392-71	Pump Motor Assembly
3	TO 00590-43393-71	Brush & Spring Kit
4	TO 00590-43405-71	Bearing
5	TO 00590-43508-71	Pump Kit
6	TO 00590-43462-71	Solenoid
7	TO 00590-43510-71	Release Valve Assembly
8	TO 00590-43503-71	Lift Cylinder Assembly
9	TO 00590-40809-71	Seal Kit, Lift Cylinder

12	We do not imply that any parts are the products of a particular manufacturer. Copyright © 2010 by GPS, Inc. All rights reserved. Reprinting or use of any GPS, Inc. image is not permitted without written consent.
----	---






# **Hydraulic System**




# **Frame and Undercarriage**



16

11

Iten	1 Part No.	Description
1	TO 00590-47623-71	Load wheel, Poly
2	TO 00590-43299-71	Bearing
3	TO 00590-43547-71	Load Wheel Axle
	TO 00590-43547-71	Load Wheel Axle
4	TO 00590-43271-71	Set Screw
5	TO 00590-43543-71	Wheel Fork
6	TO 00590-43276-21	Bushing
7	T0 00590-43326-71	Pivot Pin
	TO 00590-43325-71	Pivot Pin, Cold St
8	TO 00590-00019-71	Grease fitting
9	TO 00590-43358-71	Pin
	TO 00590-43357-71	Pin, Cold Storage
10	TO 00590-43274-71	Pin
	TO 00590-43275-71	Pin, Cold Storage
11	TO 00590-43332-71	Pin
	TO 00590-43342-71	Pin, Cold Storage
12	T0 00590-43303-71	Caster Wheel
13	TO 00590-43317-71	Bearing
14	TO 00590-43319-71	Axle Screw
15	TO 00590-43315-71	Nut
16	T0 00590-43303-71	Caster Assembly
_		



13

14

12

15





# Frame and Undercarriage

<sup>7</sup> 95A
, Cold Storage
torage
9
9
2



800-462-2370 Fax 800-366-5939 www.SuperStoresService.com